



XG

MULTIFARMER 40.7 AND 40.9

Merlo's factories in San Defendente di Cervasca (Cuneo) cover an area of 300,000 m<sup>2</sup> (with 220,000 m<sup>2</sup> inside facilities)

7

2

- 1. Merlo SpA main offices
- 2. Final assembly lines

12(

8

5

- 3. Lines for assembling components and cabs
- 4. Moulding of technopolymers

6

- 5. Automated storing and shipping centre
- 6. Machines plus attachments shipping centre
- 7. Final quality control
- 8. Technological centre
- 9. Steel and structural assembly lines centre
- 10. 3M attachments
- 11. CFRM (Training & Research Centre)

# The Merlo Group N° 1 for technology and safety

The Merlo brand has always been synonymous with advanced technology in the telehandler field and our history, since 1964, is hallmarked by experience based on determination and passion. The development of complex products, from the idea to the result, from design to sales, means being able to propose orientations for the most competitive markets.

The outcome of our efforts are compact, easy to handle telehandlers ensuring incomparable operating performance, comfort, efficiency and safety.

At Agritechnica 2013, three important awards were received that clearly demonstrate the technological and innovative superiority of our products:

- Turbofarmer 42.7 Hybrid: Gold Medal for innovation at Agritechnica.
- Turbofarmer II: Machine of the year 2014 in the "handling and logistics" category.
- Multifarmer: Selected as a "milestone" in agriculture.



• > **1.100** employees

• Surface area of **300,000 m<sup>2</sup>** of which **220,000 m<sup>2</sup>** 

are indoors

- 90% exports
- 600 dealers all over the world
- 8% of turnover invested in R & D
- 54 robots



Merlo, the inventor of the telehandler and its application in agriculture, presents the new Multifarmer range





# New Merlo Multifarmer range The telehandler in agriculture according to Merlo

We were the first to launch a range of telehandlers dedicated to agriculture in 1996. Today, we proudly present the new generation developed on the strength of experience acquired in 50 years of operations.

- + Safety
  Cab compliant with ROPS and FOPS level II standards\*
  M CDC Dynamic load control as standard
  Tilt correction as standard
- + Comfort
- Largest cab in its category
- Multi-functional armrest as standard
- Suspended cab as standard, a unique and patented solution
- + Efficiency -18% consumption with standard EPD
- + Performance
- 156 HP engine\*
- Rear differential lock
- + Versatility
- Mechanical PTO as standard
- 3 point linkage in cat. 3 as standard
- Hydraulic distributor and rear connections as standard

\* The most powerful machine in its category

\*\* EN ISO 3449/2008, protection level II (highest protection level provided by the norm and equivalent to the fall of a 227 kg object from 5.22 metres)



- Merio CDC system (Dynamic Load Control) as standard
- EPD -18% consumption
- CS suspended cab the only one in its category
- Levelling as standard
- 3-point linkage as standard
- Mechanical PTO as standard
- Hydraulic distributor as standard
- Towing hook as standard

### **New Merlo Multifarmer family Concentrated** technology

#### Comfort

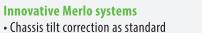
- Largest cab on the market 1010 mm
- Multi-functional armrest
- "CS" cab with one of a kind hydro-pneumatic suspensions

#### Hydraulic system options

- Load sensing + Flow Sharing pump as standard
- 156 HP version with electronic joystick

#### Efficiency – Powertrain

- 156HP Tier 4 Interim Engines
- 156HP version with CVTronic
- transmission as standard
- EPD Eco Power Drive as standard on all versions



### • Tac-Lock rapid coupling of the attachments

- Lifting capacity
- Booms from 7 to 9 metres
- Capacities of 4 tons

#### Safety

• M CDC Merlo dynamic load control

• Cab compliant with FOPS/ROPS

#### Towing versatility

• Up to 20 tons

• Trailer braking (Pneu/Hydr.)

#### Versatility in the field

Mechanical PTO

- Speed 540/1000 that can be selected from cab
- 3-point linkage in Cat. 3
- Stress controlled with sensors on the lower tie-rods
- Additional distributors and rear hydraulic connectors
- Towing hook
- Drawbar (opt)

### The Multifarmer range The telescopic tractor

	SPECIFICATIONS	MF40.7 T-CS	MF40.9 T-CS
ENGINE	156 - Tier 4 Interim	X	x
NEW CAB	Suspended	X	x
EPD	Eco Power Drive	X	x
CHASSIS	Levelling	X	X
SUSPENSIONS	BSS - Boom Suspension System	optional	optional
HYDRAULIC	Load-Sensing + Flow Sharing	x	x
TRANSMISSION	M CVTronic	X	x
SAFETY	CDC with 8.5" display + automatic attachment recognition	X	x
INVERTER	Dual Shuttle (Joystick + steering wheel)	X	x
COMMANDS	Multi-functional armrest	X	x
JOYSTICK	Electronic Joystick	X	x
REAR ZONE SPECIFI- CATIONS	3-point linkage	Cat.3	Cat.3
	Stress controlled on the lower tie-rods	X	x
	Mechanical PTO 540/1000	x	x
	Rear hydraulic distributors	x	x
	D2 hooks and trailer braking	optional	optional

### Broad product offering:

• Available **2 models** designed for the multi applications

### **Comfort:**

• Suspended cab as standard

BSS boom suspension

### Technological Innovations:

- EPD (Eco Power Drive) -18% consumption
- **CVTronic** + torque + productivity
- Chassis tilt correction as standard

### Versatility and productivity:

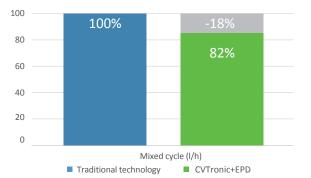
- Mechanical PTO as standard
- Tier 4 Interim 156 HP engine
- Capacity of 4 tons and two boom of 7 and 9 m
- 3-point linkage in cat. 3 as standard
- Stress controlled on the lower booms
- Additional distributors
- Multi-functional armrest

# Engines & Transmissions Higher performance and lower consumption

- The Multifarmer range is equipped with Tier 4 Interim 115 kW/156 HP engine.
- Merlo hydrostatic transmission with **EPD (Eco Power Drive) as standard**.
- As always Merlo telehandlers are equipped with hydrostatic transmissions for improved precision, safety and ease of use. The EPD can reduce fuel consumption by 18% giving a real yearly saving.
- The EPD Top has a "Speed control" 2 button that allows to save the movement speed of the machine and keep it constant. The Eco function, ideal for yard handling operations, limits the motor's rpm, thereby obtaining further savings.
- In operations with the PTO, the potentiometer **1** allows to set the revs in correspondence with the attachment used (540/1000). The system keeps the revs within the threshold, ensuring the correct rpm for which the attachment is intended, maximizing the performance and productivity of the machine.
- The self-accelerating Joystick is adopted as standard, through which more speed of the boom's hydraulic movements is possible, thereby optimizing performance. The system activates beyond the threshold of 20% of the joystick's movements.



### Reduction in consumption Merlo CVTronic technology + EPD





- With the EDP system consumption is reduced by 18%
- Speed Control and ECO management as standard
- Fan Drive as standard to ensure the radiators are always clean
- Rpm management
- Tier 4 Interim or 115 kW/156 HP engines
- Self-accelerating system with joystick

### Merlo CVTronic Merlo's own continuous variable transmission version

The CVTronic transmission follows Merlo's traditions in the hydrostatic field and ensures smooth acceleration without interrupting torque from 0 to 40 km/h.

The transmission comprises two axial piston hydrostatic engines powered by the electronicallycontrolled hydraulic pump. At low work speeds, they function in conjunction to provide maximum torque, with an increase of + 12% with respect to conventional hydrostatic transmissions. During transport, the second hydrostatic engine is automatically disengaged from the control system and the oil from the pump powers the main hydrostatic engine that pushes the Multifarmer to maximum speed.



TRANSAXLE MULTIFARMER

- 1. Tier 4 Interim Engine
- 2. Transmission shaft
- 3. Hydrostatic engine
- 4. CVTronic transmission
- 5. Hydrostatic pump
- 6. Merlo axles
- 7. Dry disc brakes and parking brake



• +12% torque at low speeds vs conventional hydrostatic transmissions

- Smooth and progressive acceleration from 0-40 km/h without torque interruption
- -18% consumption thanks to the EPD system
- Separate hydraulic and hydrostatic systems

### Largest cab in the category

**1.** Merlo CDC - Dynamic Load Control: the patented Merlo safety system that provides new standards of safety.

2. New Joystick with reverse shuttle (duplicated on steering wheel): ergonomic and easy to use.

(1

- 3. New display makes it possible to display a great deal of useful information for the operator.
- 4. New air conditioning system in line with automotive standards for fast and effective heating/cooling.

1

- 5. Inching-Control: the dedicated pedal provides calibrated movements of the machine.
- 6. Multi-functional armrest.

B

5

7. Differential locking.

#### **AIR-CONDITIONING SYSTEM**

### **Comfort record** World exclusive cab with suspensions

The new cab was developed to ensure record-breaking comfort for our users. At 1010 mm, it is the largest in its category, yet even acoustic and thermal comfort involved detailed design; the cab is also pressurised to prevent dust entering the cockpit. The air conditioning system is completely new and was developed based on automotive standards, halving the warm-up and cool-down times, guaranteeing an optimal temperature in all conditions. The new Merlo cab can now reach an internal temperature of 22°C with an external temperature of 43 °C and full sunlight and an internal temperature of 26°C with an external condition of -15 °C and no solar irradiation. The inlet vent is located on the side of the cab away from potential sources of dust and dirt. Inside, there are 8 vents (three for defrosting the windscreen) for optimal conditioning comfort. A cab with suspension system is also available - a feature that only Merlo offers in the telehandler field: the pneumatic suspensions provide the best comfort in its class.



The air flow is distributed evenly inside the compartment and reaches all areas.

• 1010 mm wide

in its category

New A/C system



Hydropneumatic suspended cab which can be activated by the operator. The only one of its kind on the market.



BSS hydropneumatic suspension of the boom (optional), which can be activated by the operator, automatically deactivates under 3 km/h to ensure maximum precision in the positioning of the loads.



Pneumatic seat for improved

comfort.

 Suspended cab "CS" for maximum comfort

The cab is the largest



# CDC as standard on the entire range safety come first!



### 



### **MERLO DYNAMIC LOAD CONTROL**

- 1. with attachment in use
- 2. Work area
- 3. Load positioning (in work area)
- 4. Load detection menu
- 5. Operating parameters
- 6. Work information
- 7. Stability index

The MCDC system verifies the conditions of longitudinal stability in real time and provides the operator with an indication of the percentage of usage of the maximum stability condition. Maximum safety.

#### MANUAL RECOGNITION OF THE ATTACHMENT

A special selector switch allows to configure the type of attachment used manually or automatically. Distance values that can be selected are:

- 0.5-0.6 metres 1.5 metres 4 metres
- A. Manual recognition selector
- B. Control for managing the M CDC screens


# Merlo Dynamic Load Control Safety as standard for everyone

The Merlo Group considers safety as an absolutely essential value and this is why it invented the M CDC system. The objective is to allow every operator to work in total safety by fully exploiting the potential of the telehandler and the attachment used.

The Merlo CDC system means that the Multifarmer automatically recognises the attachment fitted and consequently calibrates its performance in relation to specific load charts.

The operator can check at any time the dynamic equilibrium of the vehicle, thanks to the led on the screen or the traffic light on the front upright.


For manoeuvres that may give rise to a telehandler stability risk, the M CDC system will block the boom and prevent any further movements that may worsen the situation.



### Automatic attachment recognition



Sensor on the attachment



Sensor on the carriage

### Safety beyond even EN15000 standards



Automatic attachment\*

recognition

- 8.5" display in cab
- ROPS and FOPS
  protection, no impact on comfort
- \* Valid for attachments built in Merlo factories and fitted with the M CDC sensor



to we have alars the share with

Burn Makel

### Merlo precision and technology Being unique is our trademark

Merlo produces the booms mounted on its telehandlers in-house and has developed unique technologies to make them strong yet lightweight, protect handling mechanisms against accidental blows and allow users to position the load in the most precise manner possible.

- Boom sheet metal welded on the boom's neutral bending axis
- Cartridge extension system protected inside the boom, thanks to a patented solution that is easy to access if maintenance is needed
- Tac-Lock: hydraulic attachment clamping system from the cab
- Levelling: system for correcting tilt, built into the chassis, allowing the operator to correct ground slopes and work in complete safety







- Lighter but stronger booms: robotised welding on the neutral axis, area with less strain
- Extension mechanism well-protected inside the boom
- Chassis levelling

### The telescopic tractor, Multifarmer 3-point linkage, mechanical PTO and hydraulic distributor as standard

The three-point linkage, the PTO, the 20 ton towing hook together with the hydraulic distributors are the specifications that make the MF 40.7 and MF 40.9 machines targeting the agricultural sector. A mobile power station making Multifarmers multi-purpose vehicles able to fulfil any type of work: from handling to the hooking up of carried and towed attachments operated by the PTO. It is managed by the electronic control unit which gradually modulates the clutch engagement according to the inertia of the attachment. The performance is close to 90% of the power to the flywheel and allows to operate attachments that require up to 135 HP.





- **135 HP** to the electronically powered PTO
- 540/1000 selected from the cab
- EPD: potentiometer permits constant PTO rpm
- Electronic handler **Operable** from the **armrest** and from the **ground**
- Lifting capacity of **7.000 kg**
- Hydraulic distributors managed by proportional controls
- 3-point linkage cat. III

# Fast and secure transportation with trailers Telescopic versatility!

We are determined to ensure that Merlo telehandlers are increasingly multi-purpose in order to maximise return on investment for our clients.

The new Multifarmer range takes this concept to even higher limits.

As well as conventional handling, logistics and maintenance applications typical of telehandlers, the new Multifarmer allow you to use them even for towing, thanks to the D3 towing hook type-approved for 20 tons and the pneumatic and hydraulic trailer braking system.





- Towing hook D3 of 21 tons with pneumatic and hydraulic braking
- Rear hydraulic connections
- Trailer braking system, hydraulic or pneumatic

### Axles and brakes, effective and efficient Real benefits

Our Multifarmer telehandlers are equipped with planetary axles designed, engineered and manufactured in-house to ensure maximum strength, excellent steering and ground clearance the "best in its class", 450 mm, with 500/70-24 and 490 mm 600/55-26.5 (optional).

All of our Multifarmer telehandlers are equipped with 4 dry disc brakes that allow for consistent reduction of friction and, thus, fuel consumption in comparison to oil bath discs.

**CRAB STEERING** 

The parking brake is automatically engaged when the engine is switched off. The operator can also engage it at will when the engine is running for stationary work on slopes.





#### **THREE STEERING MODES:**

**FRONT WHEEL STEERING** 



**COORDINATED STEERING** 



Parking brake selector and steering mode selector • Axles conceived, designed and produced in-house by Merlo

- Up to **490 mm clearance** off the ground, the best in its category
- Three steering modes
- Dry brakes to reduce friction and consumption
- Automatic **parking brake** system for when the engine switches off

### From the idea to development of multi-applicability More efficiency and productivity thanks to Merlo

Merlo adopts simple and effective guidelines in the evolution of the product.

From conception to development, everything is studied, designed and created in the Group's plants. This simple "rule" also applies to attachments.

Backed by years of experience, Merlo's technicians have developed a wide range of attachments, divided by type and load capacity.

This standard makes it possible to adapt tested and interchangeable production attachment to allow for targeted uses, with the intention of facilitating work and reducing its execution times.









BALE FORKS



#### THE MERLO WORLD



#### **TRAINING CENTRE**

The Merlo Training and Research Centre (CFRM) has made safety training and instruction in the use of the machine its mission. The CFRM provides training courses for operators of personcarrying overhead platfor ms, forklift trucks, telehandlers, cranes, earthmoving machinery, agricultural and forestry tractors, snow ploughs and urban cleaning vehicles.




### **Countries where Merlo is a market leader**



#### MOVIMATICA MERLO INFOMOBILITY

Is the new system, conceived and built within the Merlo Group, for managing vehicles: it enables GPS radiolocalisation in real time, monitoring operation and use, receive and manage malfunction or burglar alarms and also send commands for handling events via the internet.



# THE MERLO WORLD

### In a globalised world, the customer always comes first!

From excellent products to excellent service. In 2008, Merlo has adapted its production process to meet the needs of the ISO 9001 quality control system. The process is perfected and improved continuously.

At the same time, the foundations have been laid to put the Customer first, implementing investments aimed at Services such as Financing, Training Assistance, Spare parts and Telematic Means such as remote diagnostics, thanks to the Merlo Mobility project.

Automatic spare parts warehouse	2011	2014
Storage volume	1000 m <sup>3</sup>	10.000 m <sup>3</sup>
Filling	100%	85%
Percentage of codes managed	50%	86%
Percentage of Lines managed	65%	94%
Pick-up time	90″	30″
Number of codes	8.000	17.000

#### **NEW PARTS CENTRE**

within 24 hours.

The new spare parts warehouse covers an area of 7,000 m<sup>2</sup>, with storage capacity for of 10,000 m<sup>3</sup> for a total of 20,000 different codes. Furthermore, it can automatically manage 94% of the order lines that are processed daily, with an average withdrawal time of 30" per line. The first fill per order line is over 99% with delivery times for urgent orders





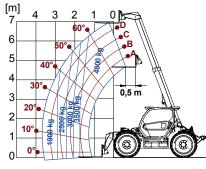
TECHNICAL INFORMATION	MF 40.7 T-CS	MF 40.9 T-CS
Total unladen mass, without forks (kg)	8500	8900
Maximum capacity (kg)	4000	4000
Lifting height (m)	6,8	8,8
Maximum reach (m)	3.6	5,7
Maximum operating height (m)	6,8	8,8
Maximum operating reach (m)	1.7	1.7
Capacity at maximum height (kg)	4000	4000
Capacity at maximum reach (kg)	1900	1000
Turbo motor (displacement/cylinders)	4100	4100
Tier 4 Interim motor power (kW/CV)	115/156	115/156
Maximum speed (km/h)	40	40
BSS hydro-pneumatic boom suspension	0	0
Fuel tank (I)	150	150
Hydraulic gear pump (bar-l/min)	-	-
Hydraulic Load-Sensing pump (bar-I/min)	210/152	210/152
Flow Sharing Distributor -	•	•
Hydraulic oil tank (I)	95	95
FOPS (ISO 3449) and ROPS (ISO 3471) cab	•	•
Electromechanical joystick		-
Electronic joystick	•	•
Hydrostatic transmission	•	•
Differential lock (A+P - P)	A ○ - P ●	A ○ <b>-</b> P ●
Dual Control Reverse Shuttle (joystick/steering wheel)	•	•
Inching Control progress control from pedal	•	•
Permanent four-wheel drive	•	•
Four-wheel steering	•	•
Automatic parking brake (when the engine switches off)	•	•
Work headlights on cab (2 A + 2 P)	•	•
LED work headlights on cab	0	0
Change of speed	CVTronic	CVTronic
"CS" Suspended cab	•	•
Tilting chassis (tilt correction)	•	•
EPD Eco Power Drive	EPD Top	EPD Top
Mechanical PTO (540/1000)	10000	•
3-point linkage (kg)	7000	7000
M CDC Dynamic Load Control		•
Standard tyres	500/70 R24	440/80 R24
Type approval as an agricultural tractor	•	•

● As standard. ○ On request.

# TECHNICAL INFORMATION




### MF 40.7 WITH FORKS

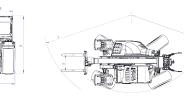


**MF 40.9 WITH FORKS** 

EN 1459/B

#### MULTIFARMER 40.7 DIMENSIONS



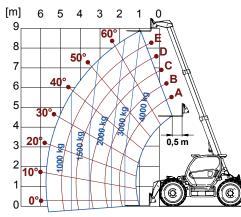


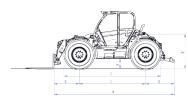
A (mm)	5310	M (mm)
B (mm)	1110	N (mm)
C (mm)	2920	P (mm)
D (mm)	1280	R (mm)
E (mm)	4240	S (mm)
F (mm)	450	Z (mm)
H (mm)	2360	Tires 500/70 R24

M (mm)	1010
N (mm)	1550
P (mm)	2525 min - 2585 med
R (mm)	4080
S (mm)	4890
Z (mm)	850
Tires 500/70 R24	

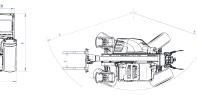
#### MULTIFARMER 40.9 DIMENSIONS







A (mm)	5490
B (mm)	1290
C (mm)	2920
D (mm)	1280
E (mm)	4240
F (mm)	450
H (mm)	2360



M (mm)	1010
N (mm)	1630
P (mm)	2525 min - 2585 med
R (mm)	4080
S (mm)	4970
Z (mm)	850
Tires 500/70 R24	

EN 1459/B

### **50 YEARS OF CONSTANT COMMITMENT TO WORKING TOGETHER WITH YOU**

- 1964 Establishment of the Merlo Group
- 1966 DM and DBM: the first dumper and the first self-loading concrete mixer
- 1981 SM: the world's first telescopic handler
- 1987 Panoramic: the world's first telehandler with side engine
- 1991 Roto: the world's first telehandler with rotating turret
- 1996 Turbofarmer: the first telehandler in Europe type-approved as an agricultural tractor
- 1998 P26: the ultra-compact telehandlers
- 2000 Multifarmer: the first agricultural tractor with telescopic boom
- 2001 MM: the first forestry attachment-carrier
- 2010 Hybrid: the first diesel/electric hybrid telehandler
- 2012 Modular: a new concept of telescopic handler
- 2013 Three important awards at the Agrtitechnica in Hanover: Hybrid 42.7: gold medal for technological innovation Turbofarmer II range: machine of the year 2014 Multifarmer 40.9: a milestone in agricultural machinery





#### MERLO S.P.A.

Via Nazionale, 9 - 12010 S. Defendente di Cervasca - Cuneo - Italia

Tel. +39 0171 614111 - Fax +39 0171 684101

www.merlo.com - info@merlo.com

The Telehandlers outlined in this documentation can be equipped with optional or special accessories that are not included in standard equipment but only on request. In certain countries, not all models or attachments may be available because of market or regulatory restrictions.

Technical data and information are up-to-date at the time of printing this documentation. Merlo reserves the right to make modifications arising from natural technological evolution without any obligation on its part.

Your trusted Merlo Dealer will be delighted to provide you with all updates concerning our products and services.